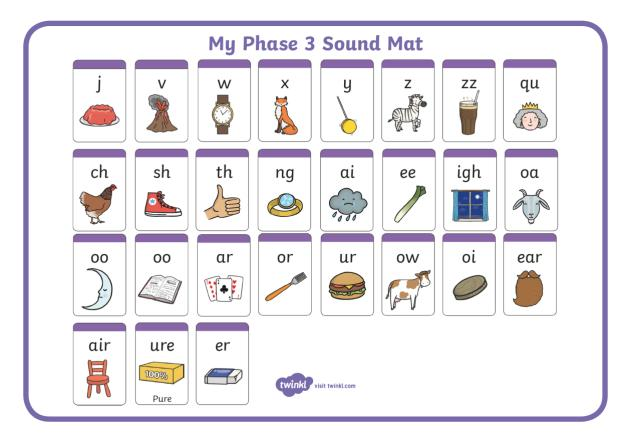


Read a book or an online story every day.



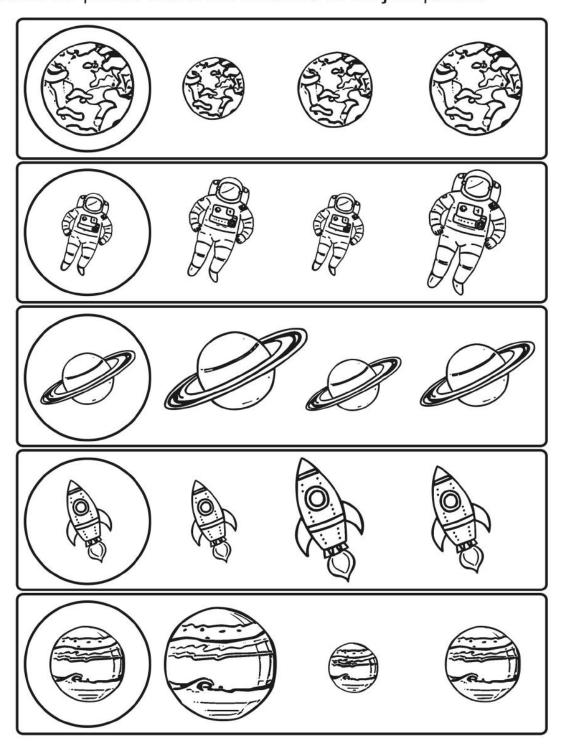
Doubles to 20

## **Dice Doubles**

Write the number sentence for each dice double.



Size Matching Activity
Circle the picture that is the same size as the first picture.







Make a trail and follow it.



Do  $\frac{5}{2}$  star jumps.

Doubles to 20

## **Dice Doubles**

Write the number sentence for each dice double.






























## Phase 3 Vowel Graphemes I Can Read!

Read the words and match the picture to the word.

weep	feet	jeep
meet	week	deep





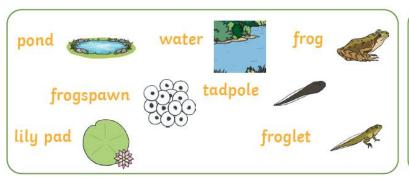
## Space Addition Sheet

Write the answers in the circles.

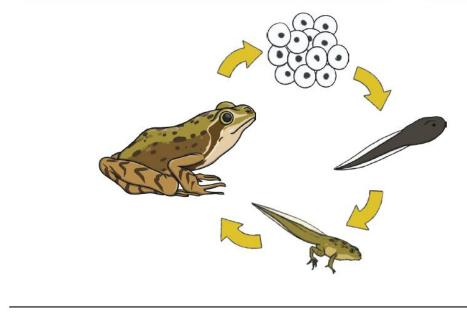


## Life Cycle of a Frog Early Writing Activity

Look at the life cycle of a frog. Can you write about how a tadpole changes as it grows? Use the boxes at the top to help you.







<u> </u>			
<u> </u>			
N-			
7			
<u> </u>			



## Life Cycle of a Frog Early Writing Activity

Write a sentence about each of the pictures to explain the life cycle of a frog. Use the boxes at the top to help you.

pond	tadpole	frog		sound it out
	raupote		the state of the s	finger spaces
frogspawn		froglet		full stop



## Space Addition and Subtraction Puzzle

Work out the answers to the calculations in the puzzle, then colour in the area using the colour guide below:


Orange
10
Sellow
Brown
Blue
3



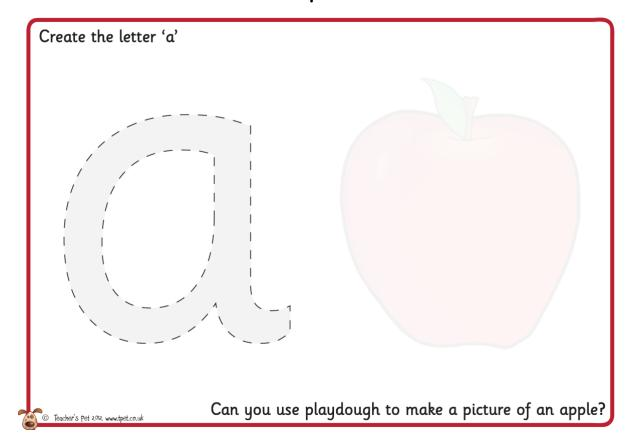


## **How Much Do the Ice Creams Cost?**

How much does each ice cream cost? Look at the coins and write the total amount in the circle.











Jump between the hoops.



How many times can you hop on one foot?








2 1	Sent	ence U	Inscra	mble	
I can mal	re the senter	ıce			
I can drav	w a picture	of the sente	nce		
I can wri	te the senter	ıce			
The	was	dish.	fish	on	the



## Phase 3 Vowel Graphemes I Can Read!

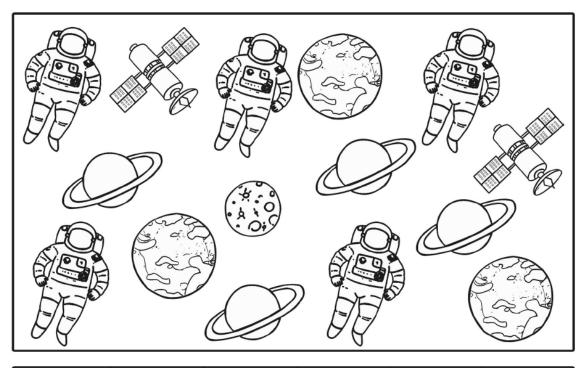
Read the words and match the picture to the word.

hail	pain	aim
sail	tail	nail





## Count and Graph




			#:0°
1			
2			
3			
4			
5			



# Phase 3 Vowel Graphemes I Can Read!

Read the words and match the picture to the word.

high	light	night
right	sight	fight
rigitt	sigiti	jigitt







Time to practise our numbers.

Carefully trace over the numbers.

2222222

Have a go at writing your own number 2.


Can your draw 2 dinosaurs?







## **How Much Do the Ice Creams Cost?**

How much does each ice cream cost? Look at the coins and write the total amount in the circle.













## Time to practise our letters.

Aa

Carefully trace over the capital and lower case letters.



Have a go at writing your own Letter Aa.

a









Can you look at the pictures and fill in the missing initial letter?

#### Doubles to 20

## **Ladybird Doubles**


Write the number sentence for each ladybird double.













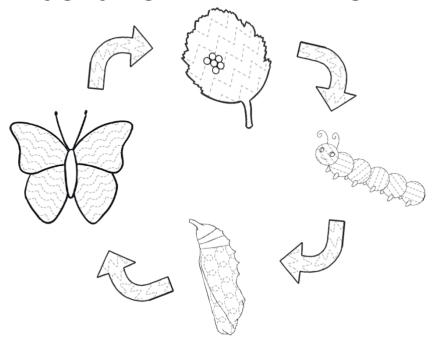




	Senten	ce Unsc	ramble	
I can make t	the sentence			
I can draw o	a picture of th	e sentence		
I can write t	he sentence			
silver	Jim	has	coins.	seven



## **Butterfly Life Cycle Pattern Tracing Activity**





## Time to practise our letters.

Cc

Carefully trace over the capital and lower case letters.

Cc Cc Cc Cc Cc

Have a go at writing your own letter Cc.



at



\_\_aterpillar



## Leorning of Home Moths

- Numbers are all around us. How many different places can you see the number 9 around your home?


  Draw some of things that have a number 9 on them.
- Tell an adult in your home 5 things you know about the number 9.
- ★ Example: I know that 9 = 3+3+3 or 3x3



☆ Can they think of any different facts about 9?

Copyright 2012 Teacher's Pet www.tpet.co.uk





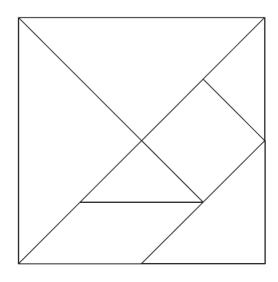
Use the 7 coloured or white shapes to create the pictures shown on the cards.



## Tangram Puzzles Pieces

There are 7 pieces in total which will need to be cut out individually.

We would recommend laminating the pieces so that they can be reused.





E and I	Senteno	ce Unsc	ramble	
d I can make t	the sentence			
I can draw o	a picture of th	e sentence		
I can write t	the sentence			
is	The	torch	red.	dark





## Time to practise our letters.


Aa

Carefully trace over the capital and lower case letters.

Have a go at writing your own Letter Aa.

 $\wedge$ 

d nole





Can you look at the pictures and fill in the missing initial letter?